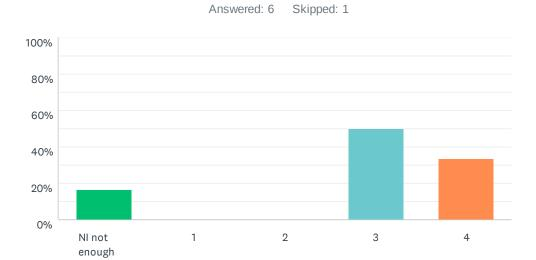
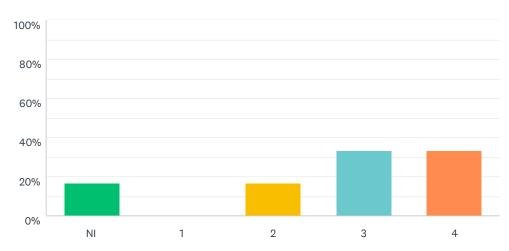
#### Q18 Provided an adequate orientation on their role as a supervisor.



ANSWER CHOICES	RESPONSES	
NI not enough Information	16.67%	1
1	0.00%	0
2	0.00%	0
3	50.00%	3
4	33.33%	2
TOTAL		6

# Q19 Developed a team approach by communicating frequently with the cooperating teacher and student teacher.

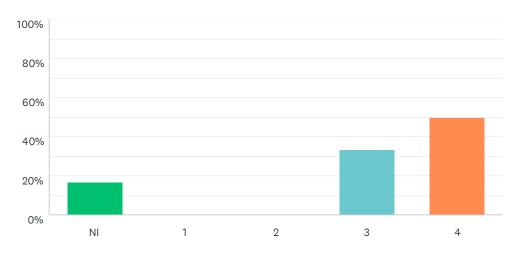
Answered: 6 Skipped: 1



ANSWER CHOICES	RESPONSES	
NI	16.67%	1
1	0.00%	0
2	16.67%	1
3	33.33%	2
4	33.33%	2
TOTAL		6

## Q20 Demonstrated a sincere interest in the development of the student teacher.

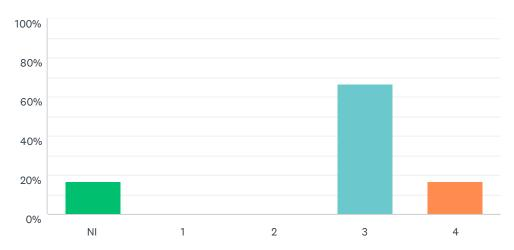
Answered: 6 Skipped: 1



ANSWER CHOICES	RESPONSES	
NI	16.67%	1
1	0.00%	0
2	0.00%	0
3	33.33%	2
4	50.00%	3
TOTAL		6

#### Q21 Provided useful suggestions, materials, about teaching content.

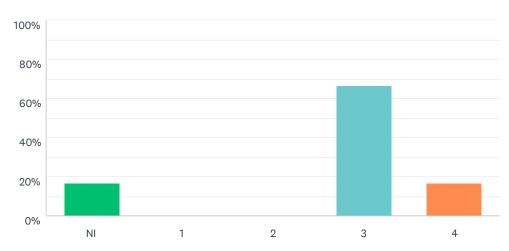
Answered: 6 Skipped: 1



ANSWER CHOICES	RESPONSES	
NI	16.67%	1
1	0.00%	0
2	0.00%	0
3	66.67%	4
4	16.67%	1
TOTAL		6

# Q22 Provided ideas and strategies to help improve instruction and make it more meaningful for students.

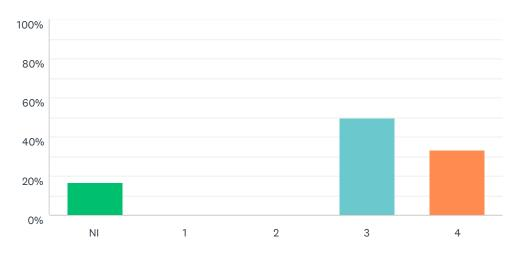




ANSWER CHOICES	RESPONSES	
NI	16.67%	1
1	0.00%	0
2	0.00%	0
3	66.67%	4
4	16.67%	1
TOTAL		6

# Q23 Helped the student teacher improve the classroom management abilities: organization, communication, climate setting, discussion, guidance, etc.

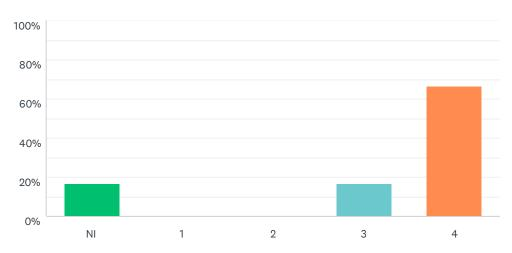
Answered: 6 Skipped: 1



ANSWER CHOICES	RESPONSES	
NI	16.67%	1
1	0.00%	0
2	0.00%	0
3	50.00%	3
4	33.33%	2
TOTAL		6

## Q24 Provided timely and helpful feedback to the student teacher.

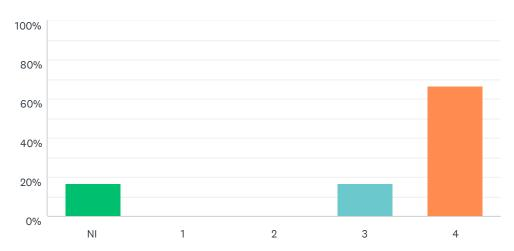




ANSWER CHOICES	RESPONSES	
NI	16.67%	1
1	0.00%	0
2	0.00%	0
3	16.67%	1
4	66.67%	4
TOTAL		6

#### Q25 Was flexible in scheduling observations and follow-up conferences.

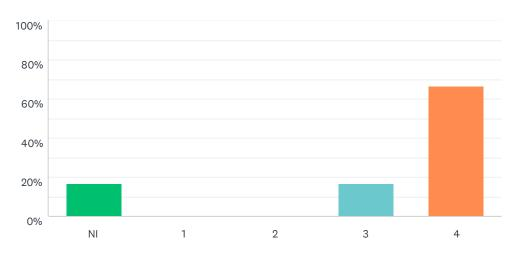
Answered: 6 Skipped: 1



ANSWER CHOICES	RESPONSES	
NI	16.67%	1
1	0.00%	0
2	0.00%	0
3	16.67%	1
4	66.67%	4
TOTAL		6

#### Q26 Was an effective model and professional.

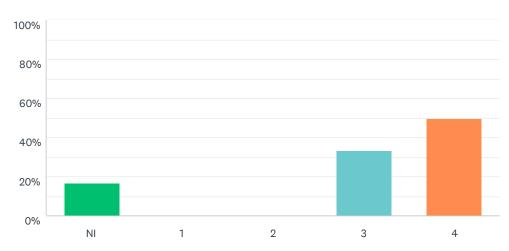
Answered: 6 Skipped: 1



ANSWER CHOICES	RESPONSES	
NI	16.67%	1
1	0.00%	0
2	0.00%	0
3	16.67%	1
4	66.67%	4
TOTAL		6

## Q27 The overall quality of the support provided during the student teaching experience:





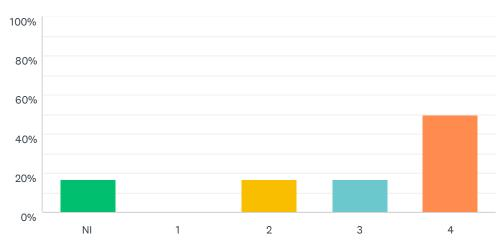
ANSWER CHOICES	RESPONSES	
NI	16.67%	1
1	0.00%	0
2	0.00%	0
3	33.33%	2
4	50.00%	3
TOTAL		6

#### Q28 Additional Comments (optional):

Answered: 0 Skipped: 7

#### Q29 Provided an adequate orientation on student teaching expectations.

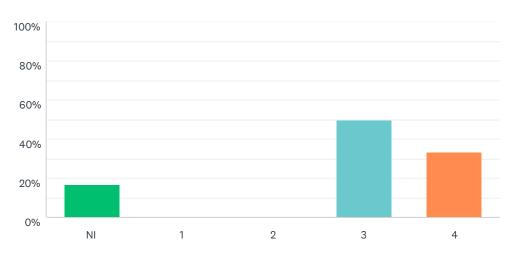




ANSWER CHOICES	RESPONSES	
NI	16.67%	1
1	0.00%	0
2	16.67%	1
3	16.67%	1
4	50.00%	3
TOTAL		6

#### Q30 Evaluation forms were understandable and useful.

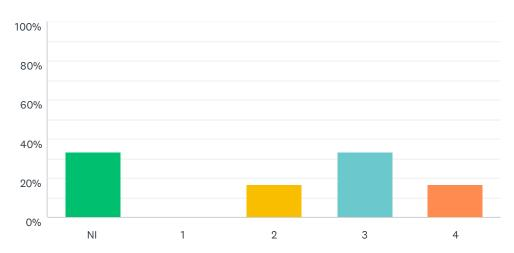
Answered: 6 Skipped: 1



ANSWER CHOICES	RESPONSES	
NI	16.67%	1
1	0.00%	0
2	0.00%	0
3	50.00%	3
4	33.33%	2
TOTAL		6

#### Q31 The Wittenberg Lesson Plan Form was appropriate.

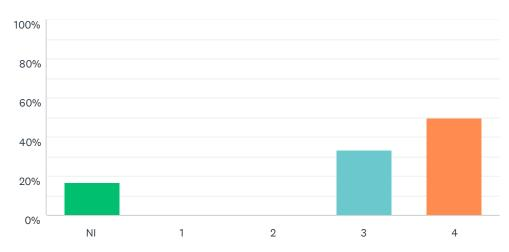
Answered: 6 Skipped: 1



ANSWER CHOICES	RESPONSES	
NI	33.33%	2
1	0.00%	0
2	16.67%	1
3	33.33%	2
4	16.67%	1
TOTAL		6

#### Q32 Demonstrated professionalism.

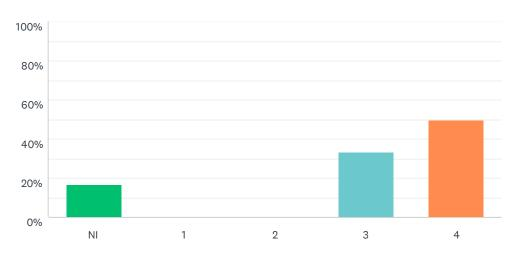
Answered: 6 Skipped: 1



ANSWER CHOICES	RESPONSES	
NI	16.67%	1
1	0.00%	0
2	0.00%	0
3	33.33%	2
4	50.00%	3
TOTAL		6

## Q33 Answered inquires accurately and quickly.

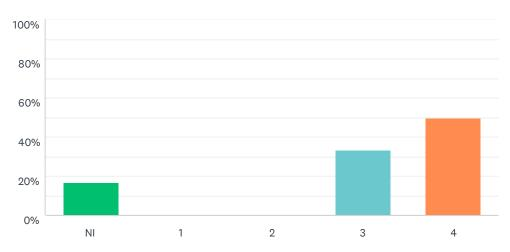
Answered: 6 Skipped: 1



ANSWER CHOICES	RESPONSES	
NI	16.67%	1
1	0.00%	0
2	0.00%	0
3	33.33%	2
4	50.00%	3
TOTAL		6

#### Q34 Was available for consultation.

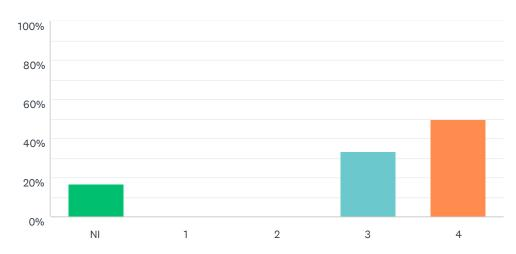
Answered: 6 Skipped: 1



ANSWER CHOICES	RESPONSES	
NI	16.67%	1
1	0.00%	0
2	0.00%	0
3	33.33%	2
4	50.00%	3
TOTAL		6

## Q35 The overall quality of the support provided during the student teaching experience.





ANSWER CHOICES	RESPONSES	
NI	16.67%	1
1	0.00%	0
2	0.00%	0
3	33.33%	2
4	50.00%	3
TOTAL		6

#### Q36 Additional Comments (optional):

Answered: 0 Skipped: 7